


It's a Small World at the Top: Which Corporations Control ...



Click Here To Order Online

NEWS

THEMES I-BOOKS SERIES IN-DEPTH REPORTS GLOBAL RESEARCH VIDEOS THE GLOBAL RESEARCH U.S. ELECTIONS

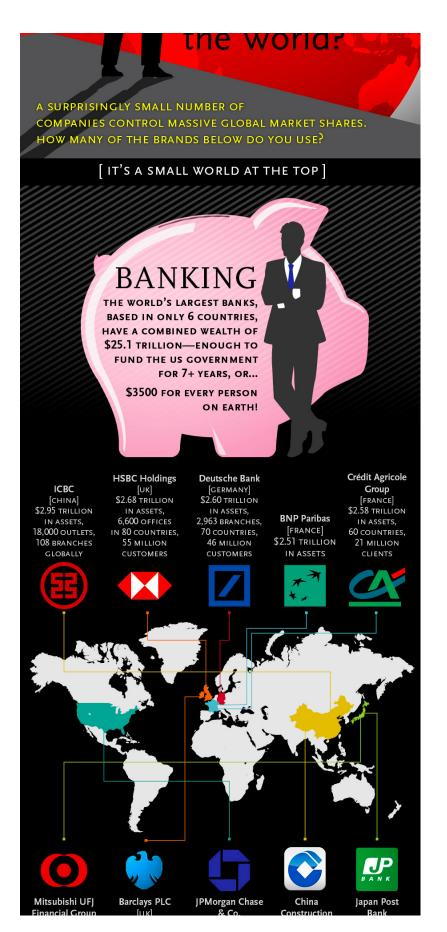
Join us on Facebook

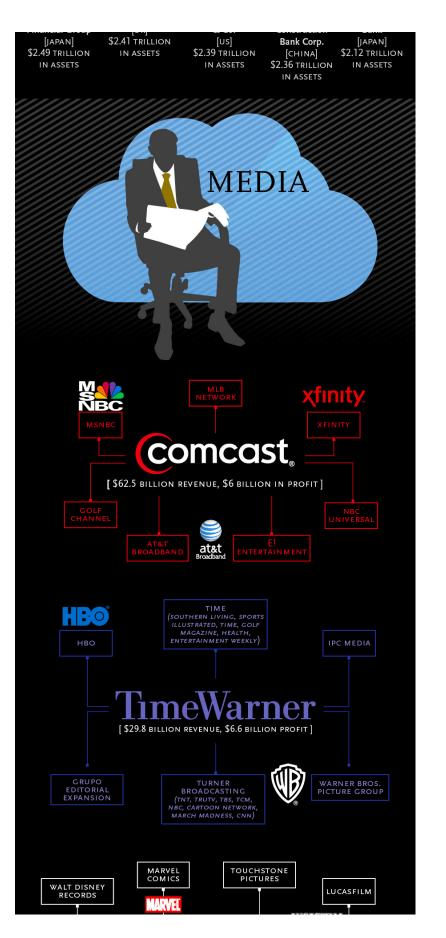


## **Partner Websites**

Project Censored Stop NATO Strategic Culture Foundation The Corbett Report Washington's Blog

The []<sup>th</sup> Media clarity press () an independent publisher on global issues and afternatives















en.wikipedia.org/wiki/List\_of\_Nestl%C3%A9\_brands www.jbssa.com/Brands/Beef/default.aspx www.jbssa.com/Brands/Pork/default.aspx www.jbssa.com/Brands/Chicken/default.aspx EN.WIKIPEDIA.ORG/WIKI/AB\_INBEV\_BRANDS www.forbes.com/pictures/eejk45elhfg/5-petrochina-4-4-million-BARRELS-PER-DAY-3/ WWW.EIA.GOV/TOOLS/FAQS/FAQ.CFM?ID=33&T=6 thumbnails.visually.netdna-cdn.com/10-corporations-control-ALMOST-EVERYTHING-YOU-BUY\_5278076859784\_w1500.jpg www.nytimes.com/2014/02/06/business/time-warner-reports-record-QUARTERLY-REVENUE.HTML

## Media

1.) Comcast Corporation: \$62.5 billion revenue, \$6 billion in profit Owns: **MSNBC** NBC Universal MLB Network E! Entertainment Golf Channel Xfinity AT&T Broadband 2.) The Walt Disney Company:\$42 billion revenue, \$5.5 billion in profit Owns: ABC ESPN Pixar Marvel Comics **Touchstone Pictures** Lucasfilm Walt Disney Records Hollywood Records **Disney Music Publishing** The Baby Einstein Company 50% of A&E Networks 3.)Time Warner Company Owns: HBO Time (Southern Living, Sports Illustrated, Time, Golf Magazine, Health, Entertainment Weekly) IPC Media Grupo Editorial Expansion Turner Broadcasting (TNT, TruTV, TBS, TCM, NBC, Cartoon Network, March Madness, CNN) Warner Bros. Picture Group 4.) Viacom \$15 billion revenue and \$2 billion profit Owns: **Paramount Pictures** MTV VH1 BET Nickelodeon Spike Comedy Central 5.) News Corporation, \$34 billion revenue, \$1.1 billion profit Owns: Fox Wall Street Journal Times of London Barron's Harper Collins

Food and Beverage Companies
1.) PepsiCo Inc
Makes:
Gatorade
Propel Pepsi
Aquafina
Sobe
Mountain Dew
Sierra Mist
Cheetos
Doritos
Frito Lay
Funyun's
Lay's
Ruffles
Tostitos Quaker
Amp Energy
Lipton
Rockstar Energy
Seattle's Best Coffee
Starbucks: Doubleshot, Frappucino, Iced Coffee
2) Typen Feede Inc. World's Jargest Chicken Presseer
2.) Tyson Foods Inc–World's largest Chicken Processor Supplies:
KFC
Taco Bell
McDonalds
Burger King
Wendy's
Wal-Mart
Kroger
IGA Baaf O'Craduia
Beef O'Grady's
3.) Nestle (U.S. And Canada)
74 brands of water
38 brands of ice cream:
including Haagen-Dazs
Dreyer's
And Nestle Drumstick Frozen food:
Stouffers
Lean Cuisine
Hot Pockets
Tombstone Pizza
DiGiorno Pizza
California Pizza Kitchen
Candy:
Wonka brands,
Baby Ruth
Chips Ahoy!
Goobers Icebreakers
Pet Food:
Alpo
Beneful
Fancy Feast
Friskies
Gourmet
Mighty Dog
ONE
Pro Plan
Purina

Tidy Cats Cosmetics:	
30% share in L'Oreal, Garnier, Maybelline, and Lancome, and The Body Shop Stores	
4.) JBS USA–Subsidiary of the world's largest beef processor Beef Brands:	
Swift G.F. Swift 1855 Brand Premium Beef	
Aspen Ridge Natural Beef	
Swift Black Angus	
Cedar River Farms	
5 Star Beef	
Chef's Exclusive	
Showcase Premium Ground Beef Chicken Brands:	
Pilgrim's	
Pierce Chicken	
Wing Dings	
Wing Zings	
Speed Grill	
Country Pride To-Ricos	
Pork Brands:	
1855 Premium Pork	
Swift Premium Dry Rubbed Pork	
Swift Premium Natural Guaranteed Tender Pork	
Swift Premium Natural Pork	
Swift La Herencia Natural Pork	
5.) Anheuser-Busch InBev	
Over 200 beer brands made in 30 countries	
Sold in 130 countries	
Including: St. Pauli Girl	
Stella Artois	
Spaten	
Rolling Rock	
Michelob	
Hoegaarden Busch	
Budweiser	
Bud Light	
Beck's	
Bass	
Oil	
The top five oil producing companies produce almost twice what the US's refined petroleum	
product consumption per day is.	
1.) Saudi Aramco	
Saudi Arabia	
12.5 million barrels a day \$1 billion plus in DAILY revenue	
2.) Gazprom	
Russia	
9.7 million barrels per day	
\$40 billion a year profits	
3.) National Iranian Oil Co.	
Iran 6.4 million barrels per day	
State owned	
4.) ExxonMobil	
America	
5.3 million barrels per day	
\$40 billion in profit	
5.) PetroChina	
China	

4.4 million barrels per day \$21.93 billion in profits
Notes:
<ol> <li>Bankrate, 10 largest banks of the world</li> <li>Wikipedia, 2013 United States Federal budget</li> <li>Wikipedia, ICBC</li> <li>HSBC</li> <li>Deutsche Bank</li> <li>Deutsche Bank at a Glance</li> <li>Assets Owned by Comcast</li> <li>Assets Owned by Disney</li> <li>Assets Owned by Time Warner</li> <li>Assets Owned by News Corp</li> <li>Food processing Top 100</li> <li>Tyson Acquisitions</li> <li>Nestle Brands</li> <li>JBS US Beef Brands</li> <li>JBS US Pork Brands</li> <li>JBS US Chicken brands</li> <li>JBS US Chicken brands</li> <li>JBS US Chicken brands</li> <li>JBS US Chicken brands</li> <li>JUS Oil Consumption</li> </ol>
20. What Corporations Control Almost Everything You Buy Infographic
The original source of this article is International Business Degree Guide Copyright © International Business Degree Guide, International Business Degree Guide, 2016
Comment on Global Research Articles on our Facebook page
Become a Member of Global Research
Articles by: International Business Degree Guide
Disclaimer: The contents of this article are of sole responsibility of the author(s). The Centre for Research on Globalization will not be responsible for any inaccurate or incorrect statement in this article. The Center of Research on Globalization grants permission to cross-post original Global Research articles on community internet sites as long as the text & title are not modified. The source and the author's copyright must be displayed. For publication of Global Research articles in a context.

in print or other forms including commercial internet sites, contact:

publications@globalresearch.ca

www.globalresearch.ca contains copyrighted material the use of which has not always been specifically authorized by the copyright owner. We are making such material available to our readers under the provisions of "fair use" in an effort to advance a better understanding of political, economic and social issues. The material on this site is distributed without profit to those who have expressed a prior interest in receiving it for research and educational purposes. If you wish to use copyrighted material for purposes other than "fair use" you must request permission from the copyright owner.

For media inquiries: publications@globalresearch.ca

Global Research News	Themes			
I-BOOKS SERIES		Geographic Regions		
Countries Index	US NATO War Agenda	Militarization and WMD	USA	
Authors Index Most Popular	Global Economy	Oil and Energy	Canada	
Links	Crimes against Humanity	Police State & Civil Rights	Middle East & North	

It's a Small World at the Top: Which Corporations Control ...